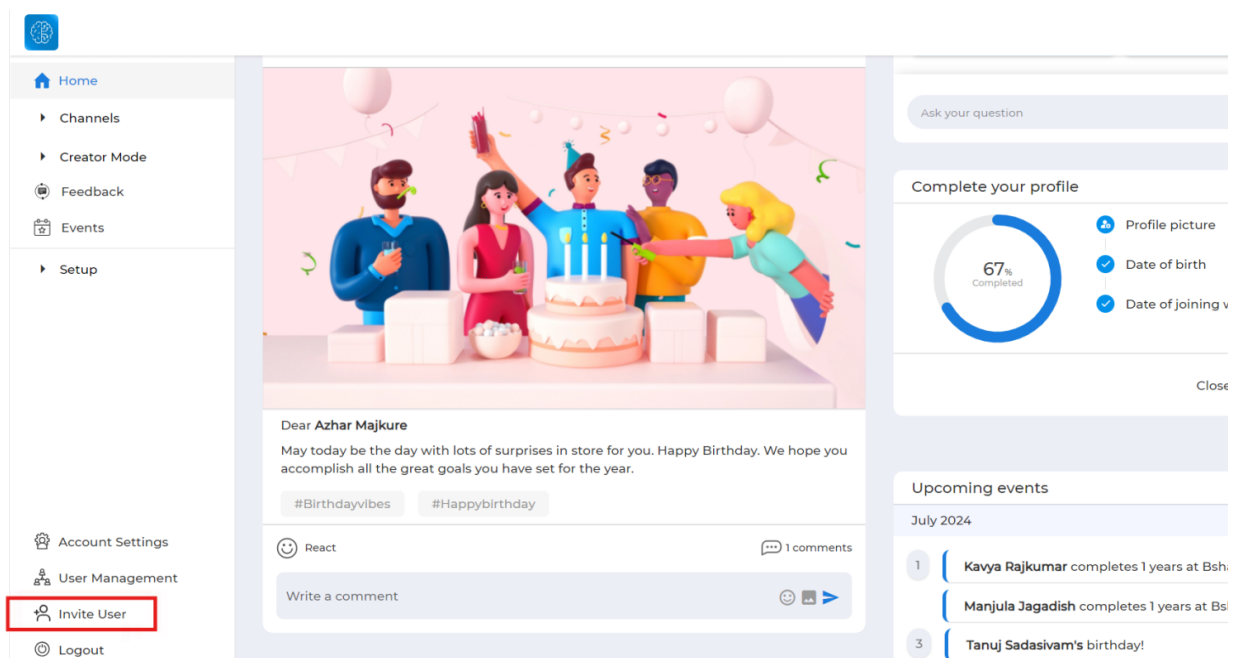


How do you invite individual user to Bsharp Converse?






Admins have the option to invite team members to Bsharp Converse individually or in bulk, providing efficient user management regardless of the number of users.

To add your team member individually,

1. Head over to Bsharp Converse and select "Invite User" from the left navigation section.



2. Enter the required information of the team member and click on "Invite User."

First Name	Last Name	Mobile Number
Cristiana	Peter	 91+ 885566936
Date of Birth	Hired on	Designation
25/Feb 	25/02/2021 	Manager
Email Address	Manager Email Address	
Cristina@gmail.com	Grv@gmail.com	
Country	Role	
India 	User 	
<div>Invite User</div>		

The invited team member will receive an invitation via email to join your Bsharp Converse account.

Revision #19

Created 23 June 2024 15:34:54 by Kavya Rajkumar

Updated 11 September 2024 12:22:58 by Kavya Rajkumar